Cynomolgus FGFR2 beta (IIIb) Protein

Cat. No. FGF-CM1BB



Description	
Source	Recombinant Cynomolgus FGFR2 beta (IIIb) Protein is expressed from HEK293 with His tag at the C-Terminus.
	It contains Pro154-Lys368.
Accession	A0A2K5TL84-1
Molecular Weight	The protein has a predicted MW of 26.2 kDa. Due to glycosylation, the protein migrates to 50-68 kDa based on Bis-Tris PAGE result.
Endotoxin	Less than 1EU per μg by the LAL method.
Purity	> 95% as determined by Bis-Tris PAGE
	> 95% as determined by HPLC
Compulation one	1 Otana ma

Formulation and Storage

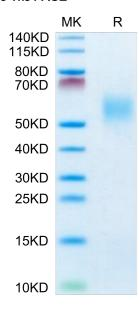
Formulation	Lyophilized from 0.22µm filtered solution in PBS (pH 7.4). Normally 8% trehalose is added as protectant before lyophilization.
Reconstitution	Centrifuge the tube before opening. Reconstituting to a concentration more than 100 µg/ml is recommended. Dissolve the lyophilized protein in distilled water.
Storage	-20 to -80°C for 12 months as supplied from date of receipt80°C for 3 months after reconstitution.Recommend to aliquot the protein into smaller quantities for optimal storage. Please minimize freeze-thaw cycles.

Background

Four distinct genes encoding closely related FGF receptors, FGF R1 - 4, are known. All four genes for FGF Rs encode proteins with an N-terminal signal peptide, three immunoglobulin (lg)-like domains, an acid-box region containing a run of acidic residues between the lgl and lgll domains, a transmembrane domain and the split tyrosine-kinase domain. Multiple forms of FGF R1 - 3 are generated by alternative splicing of the mRNAs. A frequent splicing event involving FGF R1 and 2 results in receptors containing all three lg domains, referred to as the alpha isoform, or only lgll and lglll, referred to as the beta isoform.

Assay Data

Bis-Tris PAGE

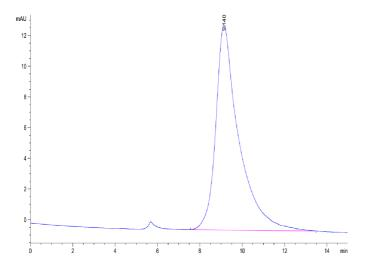


Cynomolgus FGFR2 beta (IIIb) on Bis-Tris PAGE under reduced condition. The purity is greater than 95%.

SEC-HPLC

KAGTUS

Assay Data

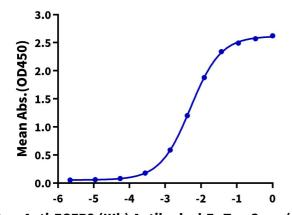


The purity of Cynomolgus FGFR2 beta (IIIb) is greater than 95% as determined by SEC-HPLC.

ELISA Data

Cynomolgus FGFR2 beta (IIIb), His Tag ELISA

0.1μg Cynomolgus FGFR2 beta (IIIb), His Tag Per Well



Log Anti-FGFR2 (IIIb) Antibody, hFc Tag Conc.(μg/ml)

Immobilized Cynomolgus FGFR2 beta (IIIb) , His Tag at $1\mu g/ml$ ($100\mu l/Well$) on the plate. Dose response curve for Anti-FGFR2 (IIIb) Antibody, hFc Tag with the EC50 of 5.1ng/ml determined by ELISA.